

SplashWorld Venus Beach Sustainability Report 2018-2019



Magic Hotels & Resorts North Africa | 2019

Environemental Actions











Cleaning Actions with hotel staff and guests on weekly Basis ; Hotel Planting; Planting with Kids Club; Tui Clean up campaign with TUI Reps and hotel staff and guests ;









External Social Activities&Charity











Visit of Archaeological site with hotel guest;















Internal Social Activities





National Women's Day greetings; Splash world Smiling Day event for the staff members;

Special lunch for the staff : Eid Fetr and Eid Edha lunch ;

Opening day : special lunch for the staff

















Employees Benefits









Purchase Coupon for the month of Ramadan; Social Donation for the staff: sheeps of Eid Edha Party for retired ; Best Employee Certification with monetary bonus; School help; Several Trainings for the staff; Welcome programme ;









Cultural Actions







Celebration Tunisia Republic Day, 25/07 ; Tunisian artisans Exhibition & Sales in Lobby every Saturday ; A Tunisian night is scheduled every Saturday ,Tunisian dishes are proposed to our guests accompanied by Tunisian Music,

Also, Throughout the week, the Tunisian meals is always present on the menu of our Buffets, The "Tunisian corner" is a fixed station that the guest can find at each Service;







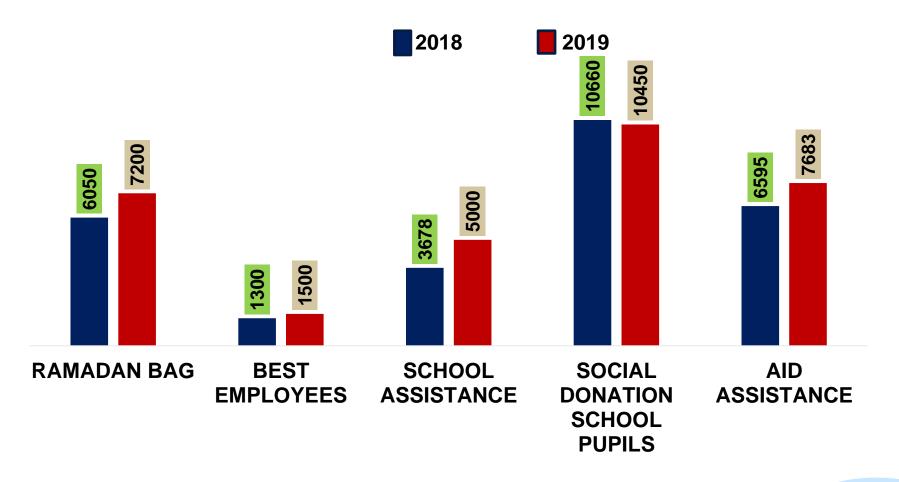




SOCIAL ACTIVITIES VALUES OF SOCIAL ACTIVITIES 2018-2019

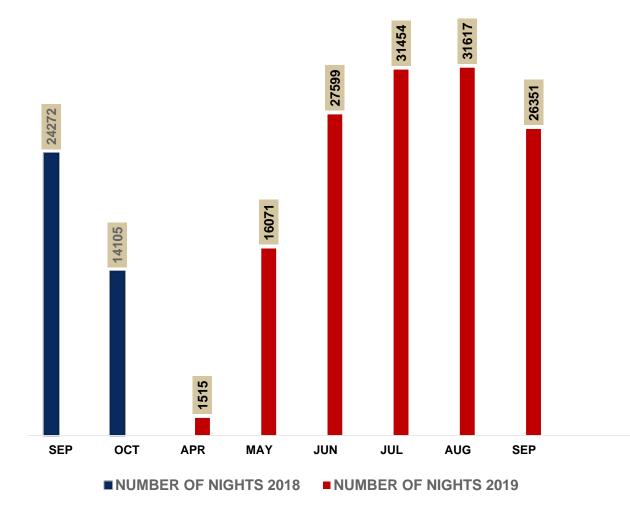


VALUES OF SOCIAL ACTIONS (TND)





NUMBER OF NIGHTS 2018-2019



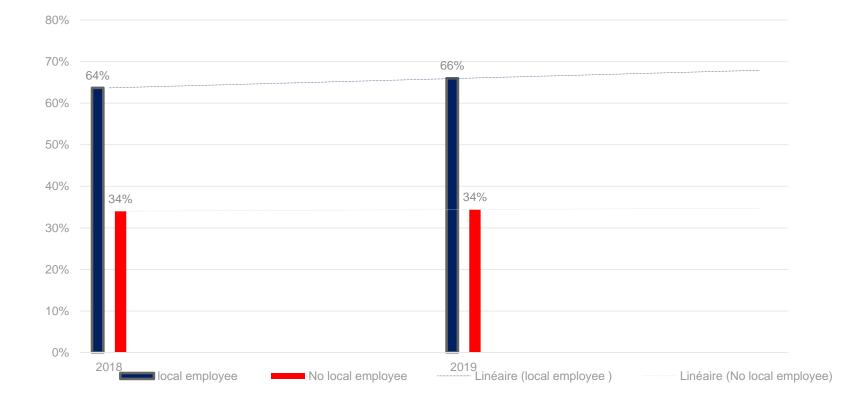


SplashWorld Venus Beach



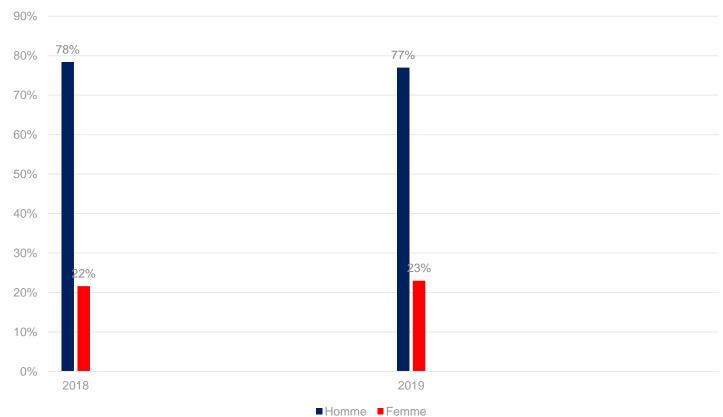


Employees by region









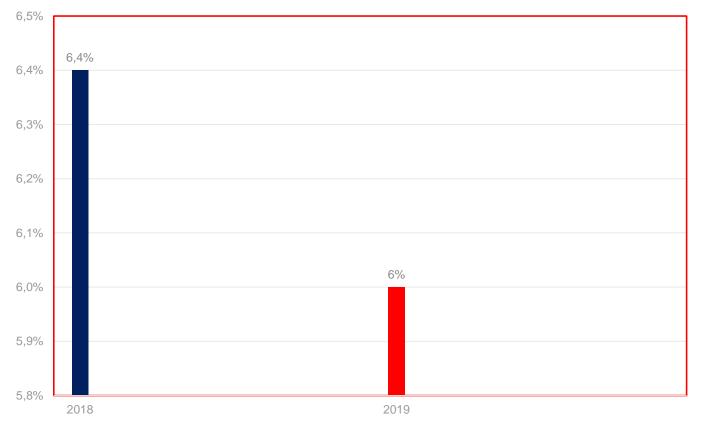
GENDER



10 Magic Hotels & Resorts North Africa | 2019

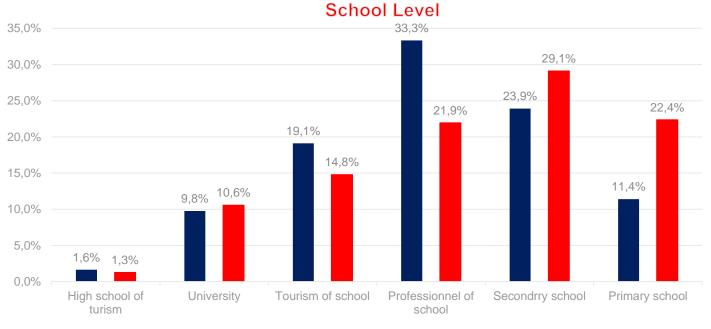


TURNOVER







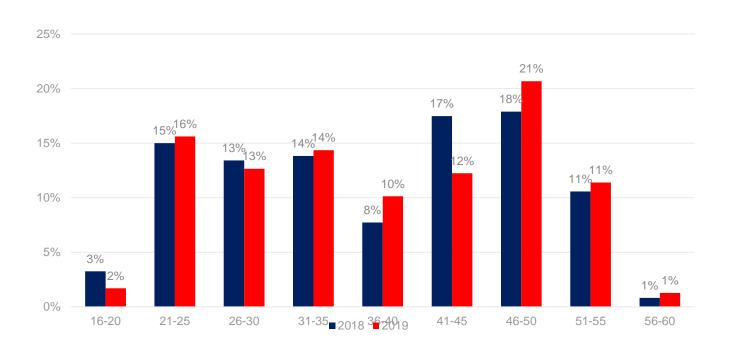


■2018 ■2019



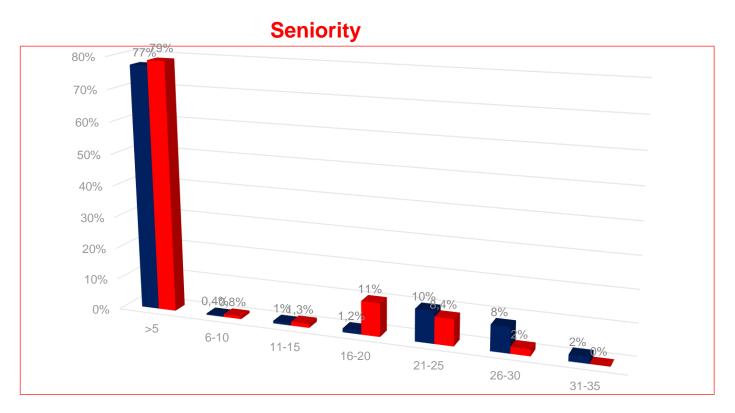


AGE







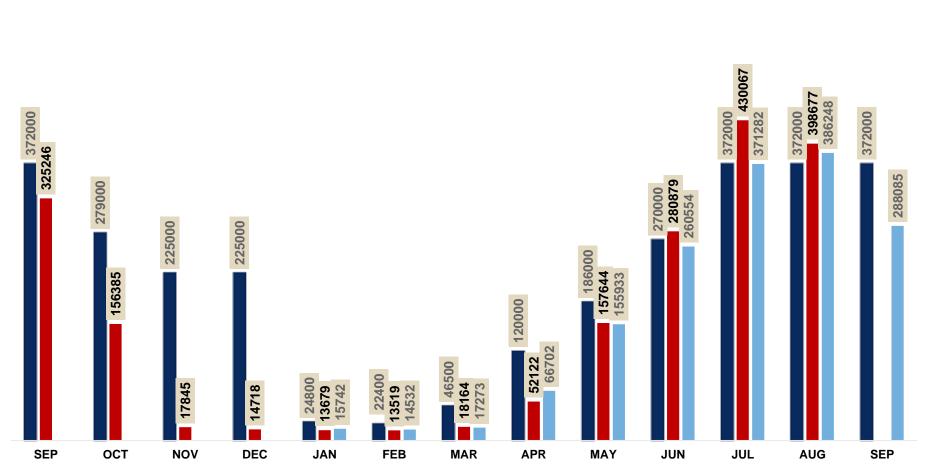


■2018 ■2019



1. ELECTRICITY **Monitoring of Consumption 2018-2019**



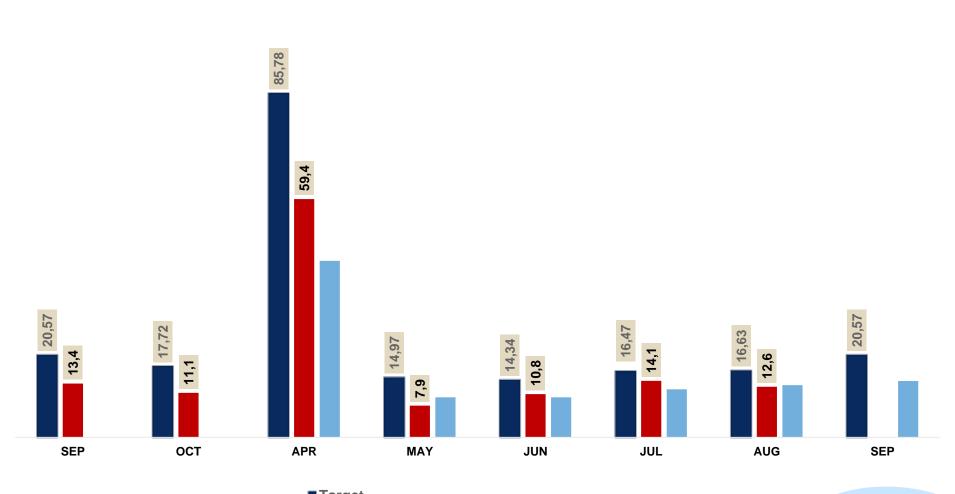


Target
Electricity Consumption 2018 (kwh)

Electricity Consumption 2019 (kwh)

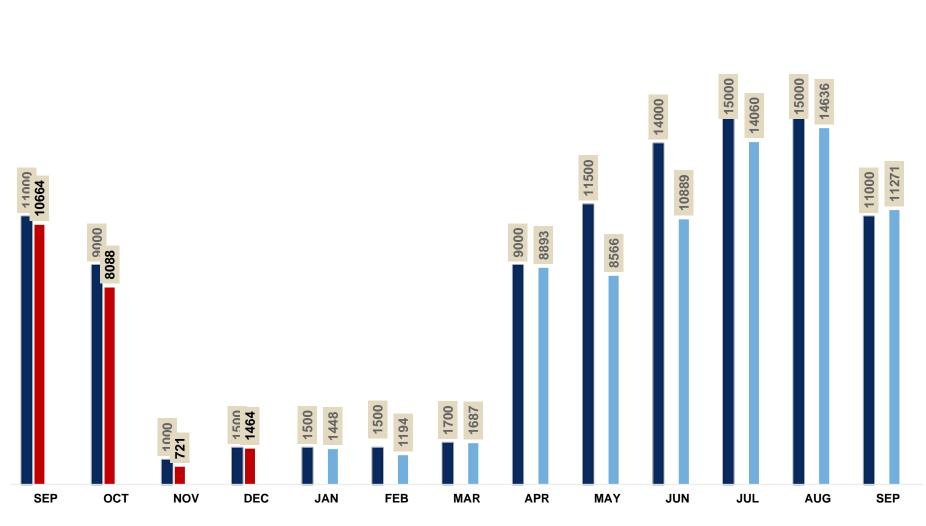
1. ELECTRICITY Consumption Guest/Night 2018-2019





Target
Electricity Consumption guest/night 2018 (kwh)
Electricity Consumption guest/night 2019 (kwh)

υ τυι



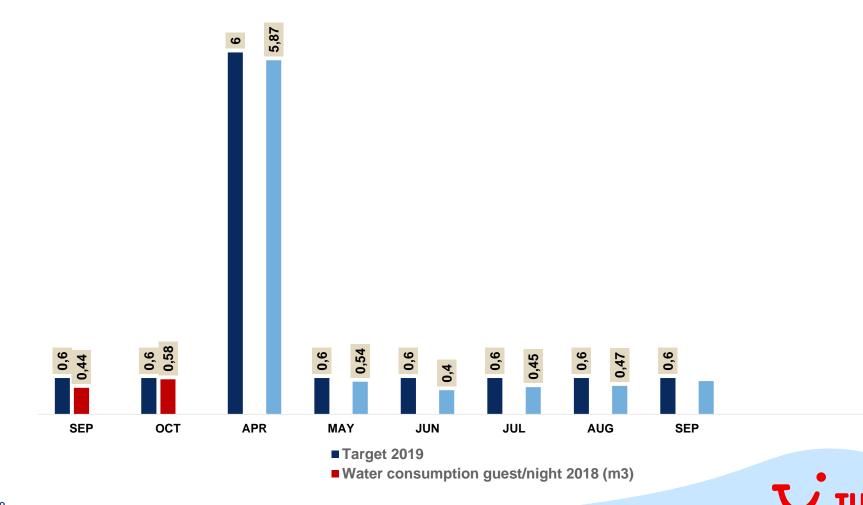
Target
Water Consumption 2018 (m3)
Water Consumption 2019 (m3)

2. WATER Monitoring of Consumption 2018-2019



2. WATER Consumption Guest/Night 2018-2019

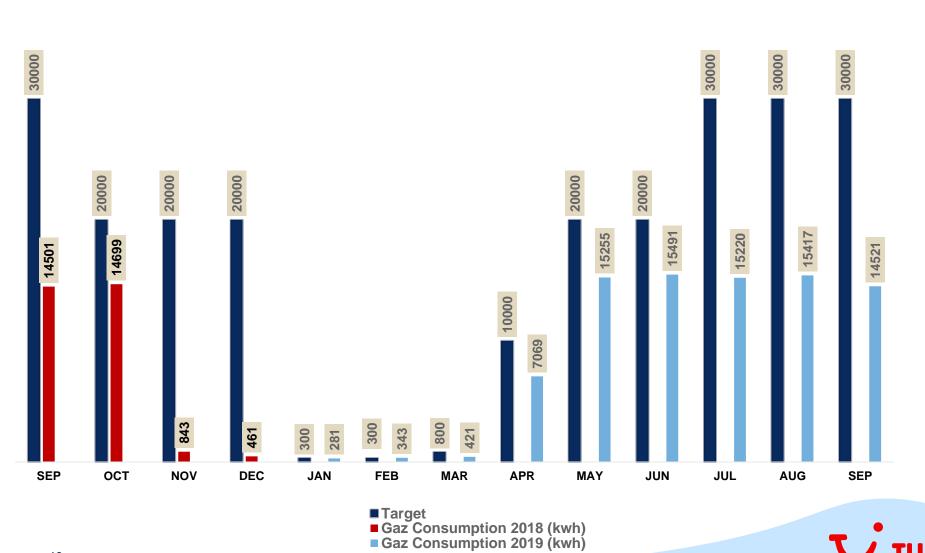




3. GAZ

Monitoring of Consumption 2018-2019

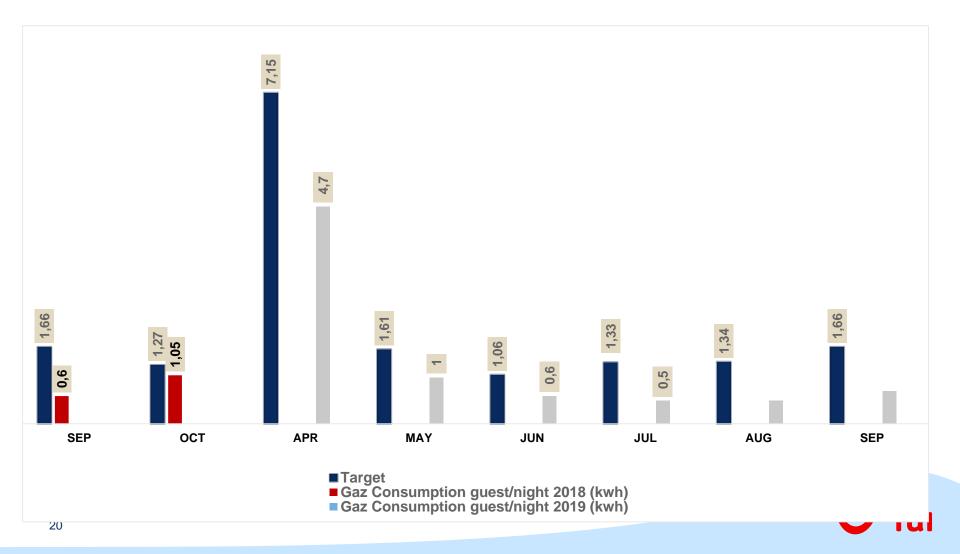




3. GAZ

Consumption Guest/Night 2018-2019







Electricity and Gas Consumption [kWh] per Guest/Night

2018/2019

2018	2019
24.16	16.5
kWh per Guest/Night	kWh per Guest/Night

Monitoring: Reduction of Water Consumption 2018/2019

2018	2019
690	570
Total Water [L] per	Total Water [L] per
Guest/Night	Guest/Night





Venus Sustainability

9.9
g per Guest/Night

2.02	11.3%
Total Waste [kg] per Guest/Night	Waste recycled

2.7 %	99%
Apprenticeship	Employees who
Placements	are Nationals

98%	85%
Food & Beverage	Employees Receive
Country-sourced	Vocational Training

